# www.onfilter.com

# Hand-Held EMI Adapter For Power Lines

## Measure Noise on Live Power Lines with Your Oscilloscope or Spectrum Analyzer

Power lines often carry high-frequency noise (EMI), This noise causes multiple problems for equipment operation and sometimes leads to component damage. OnFILTER' plug-in EMI Adapter MSN12 provides easy way to observe noise on power lines with your oscilloscope, spectrum analyzer or any other instrument without exposing them to high voltage from the power lines

OnFILTER' MSN12 plugged into your AC power outlet completely blocks 50/60Hz AC mains voltage and provides only high frequency signals from power line via its 50 Ohms output. You can observe waveforms of noise on the screen of your oscilloscope or analyze noise spectrum with your spectrum analyzer.

MSN01 utilized true balanced input— you can measure high-frequency signals between different ground points without influence of grounding of your instrument. Complete galvanic insulation from input terminals allows for measurements on live power lines up to ~380VAC.

## **BONDLINE** STATIC CONTROL SOLUTIONS



## **Applications**

Electronic manufacturing Semiconductor fabrication Test and measurements Power line communication (PLC) Data centers Industrial robotics Medical Military and aerospace Wherever EMI is an issue

#### Features

Measurements of high-frequency signals on live power lines and ground Galvanic isolation from power line True balanced input Overvoltage protection 50 Ohms output

### EMI Power Line "Probe"

Your oscilloscope, spectrum analyzer or signal strength meter is now capable of measuring high-frequency signals riding on live power lines

#### **Power Line Isolation**

MSN01 provides complete galvanic isolation from high voltage on power lines so that your instrument is not exposed to high voltage

#### **Balanced Input**

MSN12 offers true balanced input reducing errors from ground coupling of your oscilloscope or spectrum analyzer

#### Differential and Common Modes

Connect test leads of MSN12 between live and neutral to measure differential mode noise; connect leads between either live or neutral to ground to measure common mode noise

#### **Overvoltage Protection**

Noise on power lines, especially transient spikes, can reach significant amplitude. MSN01 has special protective circuit limiting such spikes to no more than 15V of either polarity without sacrificing its performance at lower amplitudes Hand-Held EMI Adapter For Power Lines Model MSN12



## **Specification**

MSN12 power line EMI adapters enable measurements of high frequency signals on live power lines

Parameter	MSN12
Rated Voltage, RMS	380VAC Max.
Frequency Response	30kHz30MHz
Output Impedance	50 Ohms
Output Connector	BNC
Output Signal Limiter	<15V Peak
High Voltage Indication	LED

## **Application Note**

If you looking at this datasheet on a computer, you can click on the link below to the Application Note which is available in the Library on our web site:

App Note: Measurement and Management of Power Line Communication

# Ordering Information

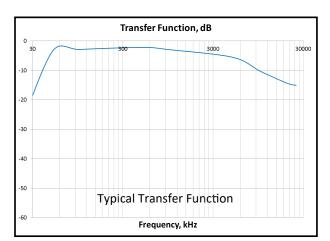
#### Order model MSN12.

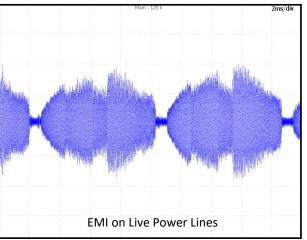
MSN12 comes with the following:

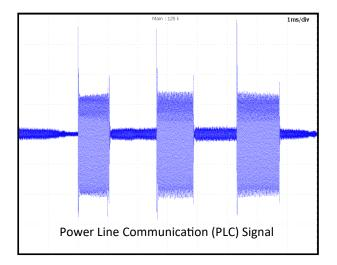
- Test leads •
- **BNC** cable
- BNC 50 Ohms terminator
- **BNC T-connector** •
- User's Guide •

If you are planning to use MSN12 with a spectrum analyzer, you may want to consider optional 20dB attenuator since peak EMI signals on power lines may exceed input capabilities of your spectrum analyzer. This is not a problem for oscilloscopes which should be set to 1M input.











OnFILTER, Inc. 730 Mission Dr. Ste. 102 Santa Cruz, CA 95060 U.S.A. Tel. +1.831.824.4052 FAX +1.206.350.7458 www.onfilter.com info@onfilter.com

